WHAT DO I NEED TO GET STARTED?

STEP 1: Get your Scottish Minimoto Race Membership

- You can compete in the Scottish Minimoto Championship by either being a full member of ESKC plus a section member for the Minimoto: £130 and £15 respectively OR purchase a day membership plus a section membership for the Minimoto £40 and £15.
- The Section member fee (£15) Enables you to apply for your SACU Competition License through SuperMoto, as they are affiliated with SACU.
- ESKC Annual and day Membership can be purchased here

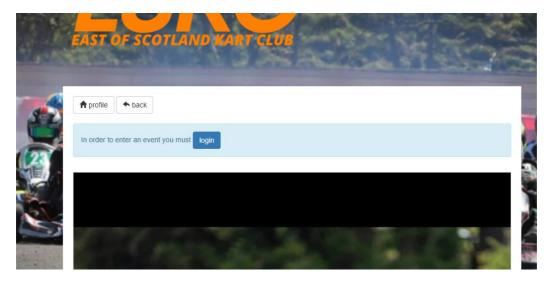
How to set up your profile in ESKC and SACU

For both ESKC annual membership OR day membership you must first create a profile(account). Once created, you have to then join the Mini Moto Section. Once this is completed you can then enter events from the calendar. Please note that for Race days you must also have a SACU riders license.

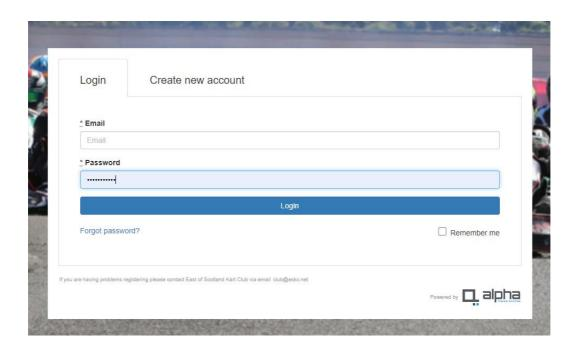
For SACU you must create a rider profile (register). Once created you must then apply for the license. Please note that younger riders need a copy of their birth certificate uploaded.

Below is step by step how to sign up/login for ESKC and SACU

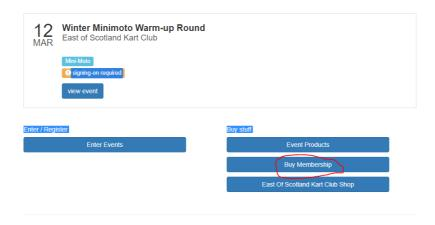
 To create account, see ESKC website – click login in order to register: https://eskc.alphatiming.co.uk/register/events/8230



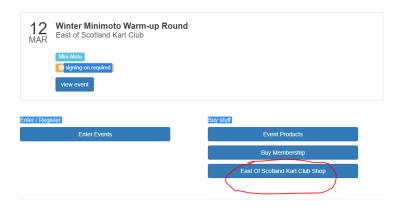
2. In order to enter event or pay for membership you need to sign up/login :



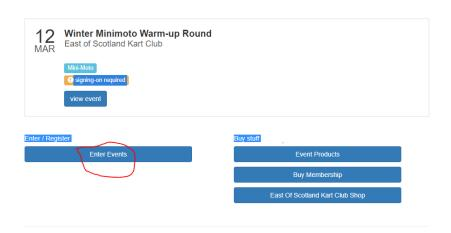
- **3.** During register of a new account there is a PG licence section you need to fill in. **Please just put your name down next to the PG License name then insert the number 0 next to the PG number.** We don't use those licenses but there seems to be no way to remove or disable that request on the membership application form on Alphatiming.
- **4.** Once account is crated and you are logged in, you can:
 - Purchase full Membership:



 Purchase a section member for the Minimoto or Day membership - select East of Scotland Kart Club Shop & select Scottish Minimoto Race Membership or Day Membership

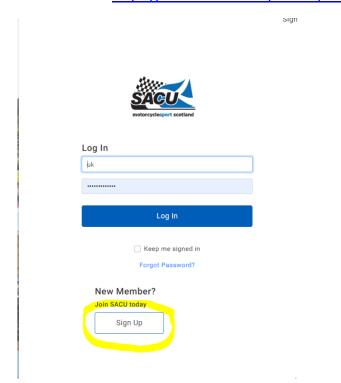


Entering an event:
To enter an event you do so through this button

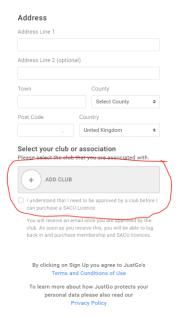


STEP 2: Register your driver with SACU

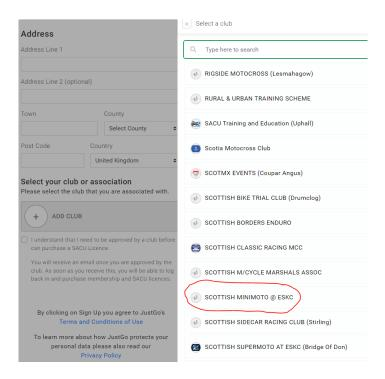
1. Go to https://www.sacu.co.uk/riders-portal/ - Select SIGN UP for new members.



2. Complete all fields then to add the club click ADD CLUB



3. Select Scottish Minimoto@ESKC



Complete you registration. You will then be advised to wait for the rider profile to be checked against ESKC Mini Moto membership. If we have a profile in the Minimoto section for the rider the application for SACU profile will be approved. You can then apply for the rider license.

Click here for a video guide to 'How To' Licence Application Guides

https://www.sacu.co.uk/riders-portal/